# Rail Baltica Global Project Cost-Benefit Analysis

24 April 2017



### **AGENDA**

What answers does the CBA provide and how they were prepared?

What is Rail Baltica?

2.

3.

5

What benefits will Rail Baltica bring?

Rail Baltica – more than rail infrastructure

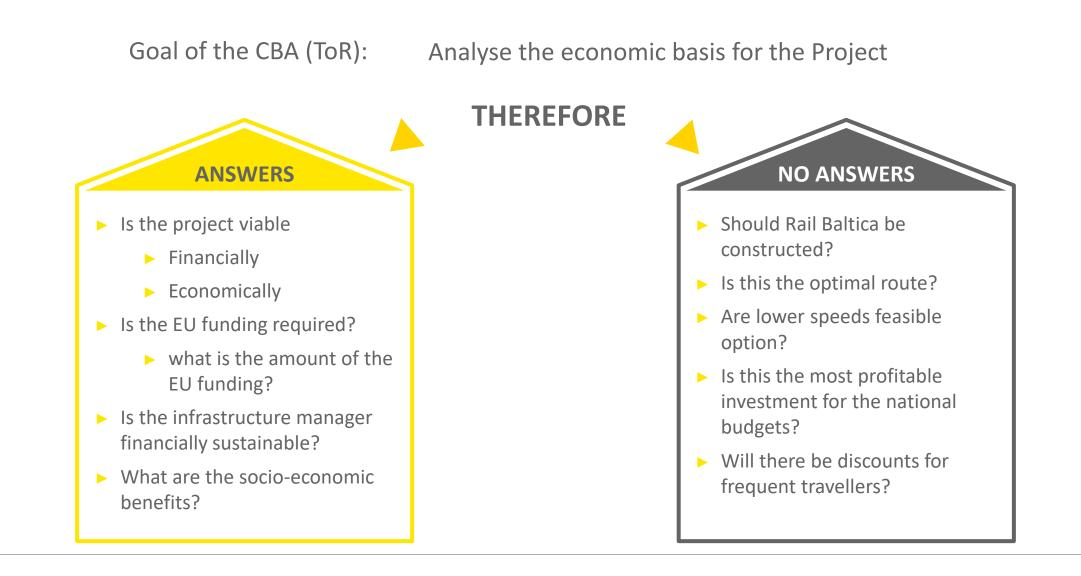
Conclusive remarks

What answers does the CBA provide and how they were prepared?

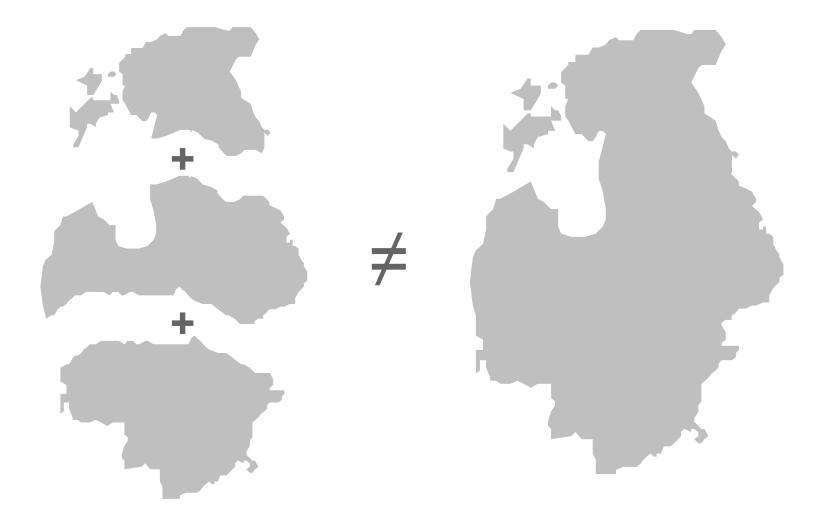


STO DIC

# To what questions the CBA does and does not provide answers?



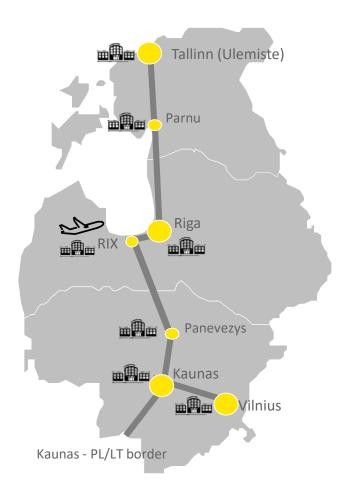
# **One common Global Project approach**





#### What is Rail Baltica?

## **Rail Baltica – game changer for intra-Baltic passenger travel**

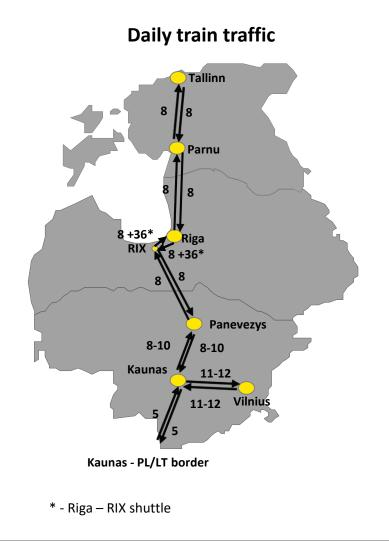


	Travel time (h) / travel costs (€)			
		**		NA*
Tallinn – Parnu	0:43 / 14 €	1:39 / 19 €	1:50 / 7€	- / - €
Parnu – Riga	1:12 / 24 €	2:26 / 28 €	2:30 / 10 €	-/-€
Tallinn – Riga	1:55 / 38 €	4:05 / 47 €	4:20 / 17 €	1:50 / 125 €
Riga – Panevezys	0:57 / 15 €	1:54 / 23€	2:40 / 10€	-/-€
Panevezys – Kaunas	0:38 / 12€	1:25 / 17€	2:10/9€	-/-€
Tallinn – Kaunas	3:29 / 65 €	7:24 / 87 €	8:40 / 36 €	-/-€
Riga – Kaunas	1:35 / 27 €	3:19 / 40 €	3:50 / 19€	-/-€
Kaunas – Vilnius	0:36 / 11€	1:20 / 20€	1:35/6€	-/-€
Tallinn – Vilnius	4:05 / 76 €	7:00 / 91 €	8:50 / 42 €	2:10 / 101 €
Riga – Vilnius	2:01 / 38 €	3:30 / 45 €	4:00 / 25 €	1:50 / 125 €

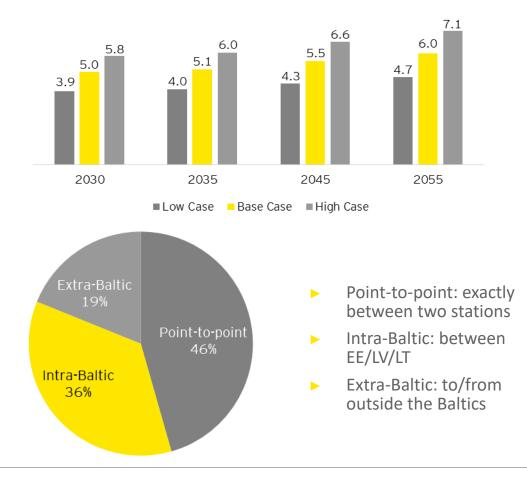
\* 1 h is added to reflect the additional time spent on arriving earlier to an airport to have a sufficient time for security check and boarding. In addition, 1 h also includes airplane's waiting time before take-off and after landing of personal car (fuel, depreciation, repairs, etc.) with average 1.45 people per car



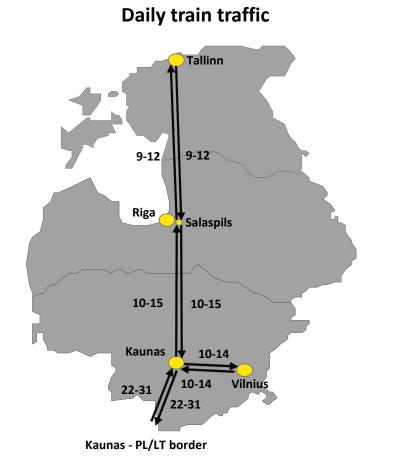
# Point-to-point and intra-Baltic passenger travel are the main users of Rail Baltica



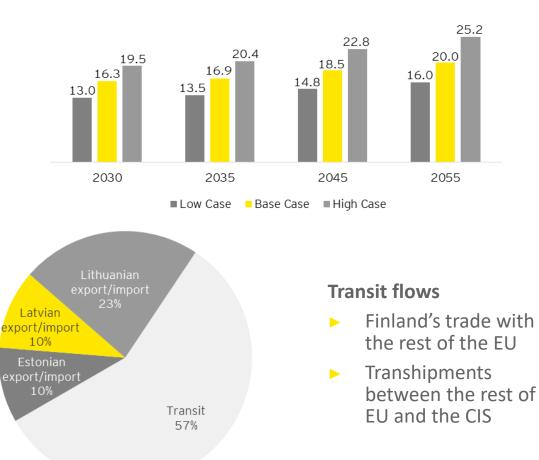
# Rail Baltica passenger flow potential (mln. passengers)



# Freight service has a potential to serve the direct trade, north-south and east-west flows



# Rail Baltica freight flow potential (mln. tonnes)

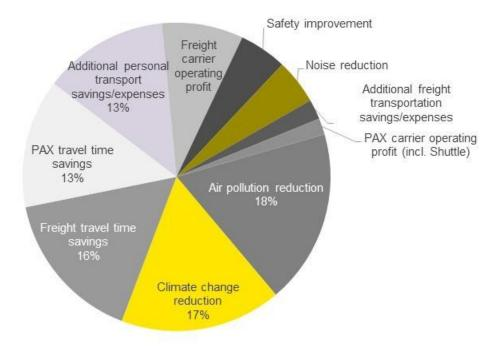




What benefits will Rail Baltica bring?



# The sum of the net socio-economic benefits exceeds 16 bln €



	Undiscounted	Discounted
Socio-economic benefits	17 860 <b>M €</b>	5 019 <b>M €</b>
Socio-economic costs	-1 634 <b>M €</b>	- 438 <b>M €</b>
Net socio-economic benefits	16 226 M €	4 581 M €
Net financial costs*	-4 048 <b>M €</b>	-3 702 <b>M €</b>
Total net socio-economic cash flows	12 178 M €	879 M €

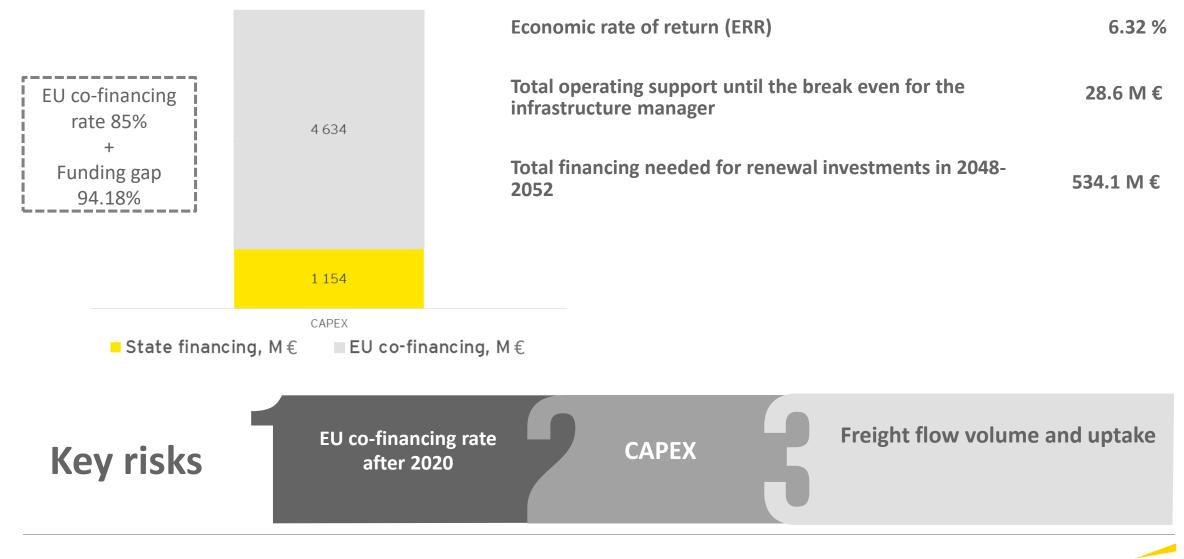
- Benefits cover all of the key stakeholder groups
  - Travellers (travel time and cost savings)
  - Freight shippers (travel time and cost savings)
  - Railway undertakings (operating profit)
  - Inhabitants around the roads, airports (local noise, air pollution)
  - General public (climate change)
- The CBA considers also the socio-economic costs of the project

\* - including adjusted CAPEX, revenues and residual value

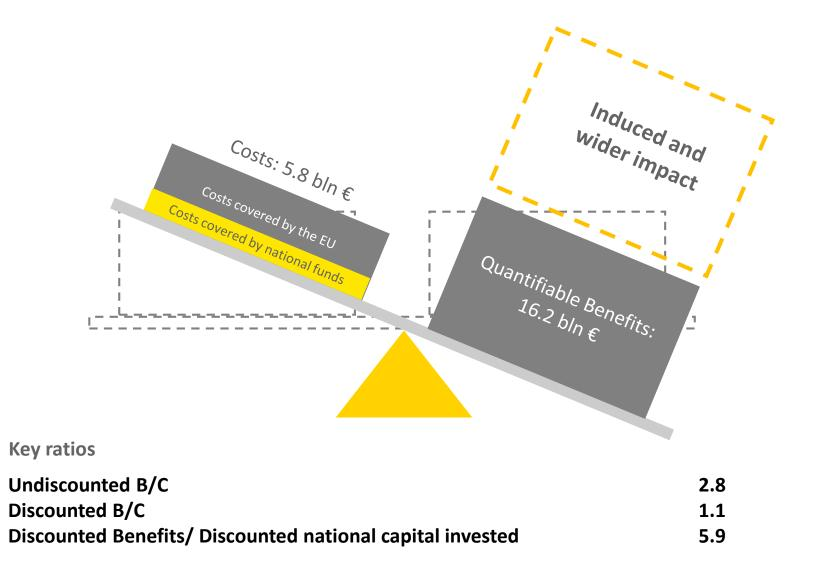


# **CBA results summary**

#### Total CAPEX = 5 788 M €



## Benefits outweigh the costs even not considering the wider benefits



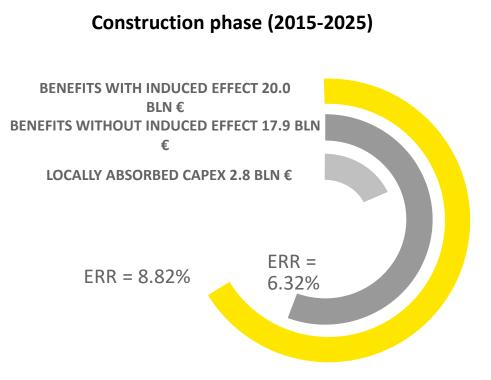


#### Rail Baltica – more than rail infrastructure

Training and at the



# Rail Baltica's impact goes beyond direct economic benefits



- > 13 000 FTE construction jobs over construction phase
- Over 24 000 FTE indirect and induced jobs over construction phase

#### Operating phase (2026-2055)

Rail Baltica acts as backbone to wider transportation and logistics industry

#### 400 lives saved

- Valued at 892 M €
- Equivalent to average annual benefit of 30 M €
  Mitigated climate change
  - 30-40% of truck traffic shifted to railway
  - ► CO2 emission reduction benefits: 3.0 billion €
  - ► Air pollution reduction benefits: 3.3 billion €

#### Time saving benefits

Passengers save approx. 5.3 M hours each year, the equivalent of 605 years



# There is significant amount of socio-economic benefits that were not quantified



Ability to perform services on regional level. Expansion of markets increases export opportunities and drives economic growth simultaneously.



Indirect productivity effects on other business sectors. New transport junctions increase mobility and connectivity thus creating more productive and competitive business environment



Better access to healthcare institutions not only makes the healthcare institutions more competitive by increasing catchment area. but also gives opportunity for people to choose the best available healthcare in larger perimeter.



**Increased transport capacity.** Ability to transport large amounts of goods gives competitive advantage due to capitalization on the economies of scale.



Induced impact of intermodal terminal infrastructure. Due to modal shift from road and sea to Rail Baltica, the turnover of intermodal terminals is expected to increase thus creating spill over effects to local economy and companies operating in the intermodal terminal area.



Catalytic effect on businesses located nearby rail stations. Increased connectivity Increased passenger flows in rail station areas will drive the growth of businesses located nearby.



Better access to resource/labour market. Rail Baltica will create a new network between the region countries thus improving access to labour markets in other region countries and to resources like raw materials. parts or products





Increased reliability of passenger and freight transport. Highly reliable freight transport creates a productive supply chain.



Better tourism opportunities. Creation of Rail Baltica will increase mobility thus increase the attractiveness of new tourism destinations.



**Increased export.** Transport infrastructure breaks down the barriers for export and higher export furtherly demands more

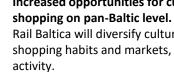




Higher accessibility leads to a **more efficient allocation** of resources. which triggers productivity gains and stimulates growth.







Increased opportunities for culture, entertainment, shopping on pan-Baltic level. Increased connectivity via Rail Baltica will diversify culture, entertainment, and shopping habits and markets, increasing economic



transport infrastructure.



Better access to study/work place. Better access to study/work places leads to expansion of job market and wider variety of education opportunities.

#### **Conclusive remarks**

## **Conclusive remarks**

# Is Rail Baltica profitable?

Profitability is different concept for railway undertakings, infrastructure manager, national government, society

Railway undertakings are profitable

CBA indicates that the project provides <u>positive outcomes for</u> <u>each party</u>



Infrastructure manager is financially sustainable in the long term



National government has positive socio-economic return on the national co-investment



Society's benefits outweigh the costs



# **Conclusive remarks (cont.)**

CBA assumes that all necessary actions to ensure the capture of market potential are made

Without EU and national public co-financing RB is not financially viable

Biggest potential for passengers is intra-Baltic travel and direct trade with the EU for freight

**Operating financial sustainability depends on Rail Baltica's ability to reach market potential** 



# Rail Baltica's success depends on a set of crucial actions in the implementation phase

**Critical success factors to ensure/facilitate:** 

- Project commercialization is the key question to be solved <u>before</u> the launch of the operations
- Intermodal terminals have sufficient capacity and service level that corresponds to the freight market requirements
- Public transport infrastructure and schedule in the urban nodes is aligned with Rail Baltica service
- Proper project management and governance structures that would facilitate successful implementation and capture of the potential benefits while keeping costs at the expected levels

Things to keep doing:



Periodic surveying of mobility patterns



Periodic review of the business case



# Thank you for your attention!



